

D11003

GENERAL

Series: Space
Division: Design
Mounting Type: Suspension
Mounting Location: Ceiling
Subcategory: Pendant

PHYSICAL

Shape: Square

Length (mm): 600

Length (in): 23 ½

Width (mm): 600

Width (in): 23 ½

Height (mm): 1600

Height (in): 63

Light Distribution: Direct

Weight (kg): 10.6

Weight (lbs): 23.5

Diffuser: Satin Glass

Fixture Finish: ALU

Fixture Material: Aluminum

ELECTRICAL

Number of Lamps: 1 + 1

Lamp Type: LED Retrofit / Halogen

Bulb Included: Bulb Not Included

Total Output Wattage (W): 26 / 185

Max. Wattage Per Lamp (W): 6 / 35 + 20 / 150


Lamp Base: G9

Input Voltage (V): 120

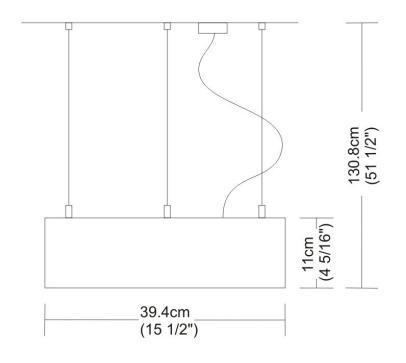
LED

OPTICAL RATINGS AND CERTIFICATIONS

Certified By: CSA Certified to UL and CSA Standards











D91122

GENERAL

Series: Space Brand: Milan Division: Design Mounting Type: Suspension Mounting Location: Ceiling Subcategory: Pendant

PHYSICAL Shape: Abstract Width (mm): 108 Width (in): $4\frac{1}{4}$ Height (mm): 730 Height (in): 28 Weight (kg): 1.4 Weight (lbs): 3 Fixture Finish: Metallic Gray Fixture Material: Aluminum


ELECTRICAL

Number of Lamps: 3 Lamp Type: LED Retrofit Lamp Shape: T4 Bulb Included: Bulb Not Included Total Output Wattage (W): 9 Max. Wattage Per Lamp (W): 3 Lamp Base: G9 Input Voltage (V): 120

LED

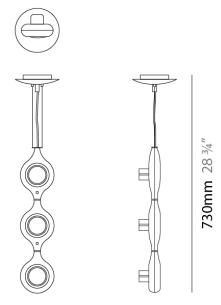
OPTICAL **RATINGS AND CERTIFICATIONS**

Certified By: CSA Certified to UL and CSA Standards





108mm 4 1/4"







D91123

GENERAL

Series: Space Brand: Milan Division: Design Mounting Type: Suspension Mounting Location: Ceiling Subcategory: Pendant **PHYSICAL**

Shape: Abstract

Length (mm): 866 Length (in): 34 $\frac{1}{4}$ Width (mm): 108 Width (in): 4 1/4 Height (mm): 1570 Height (in): 62 Weight (kg): 2.3 Weight (lbs): 5 Fixture Finish: Metallic Gray Fixture Material: Aluminum

ELECTRICAL


Number of Lamps: 4 Lamp Type: LED Retrofit Lamp Shape: MR16 Bulb Included: Bulb Not Included Total Output Wattage (W): 12 Max. Wattage Per Lamp (W): 3 Lamp Base: GU10 Input Voltage (V): 120

LED

OPTICAL

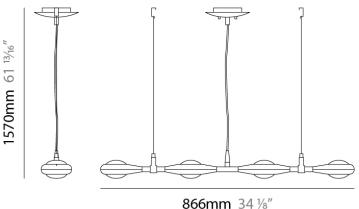
RATINGS AND CERTIFICATIONS

Certified By: CSA Certified to UL and CSA Standards













D91124

GENERAL

Series: Space
Brand: Milan
Division: Design
Mounting Type: Suspension
Mounting Location: Ceiling
Subcategory: Pendant

PHYSICAL

Shape: Abstract

Length (mm): 866

Length (in): 34 ½

Width (mm): 108

Width (in): 4½

Height (mm): 1570

Height (in): 62

Weight (kg): 2.3

Weight (lbs): 5

Fixture Finish: Metallic Gray

Fixture Material: Aluminum

ELECTRICAL

Number of Lamps: 4
Lamp Type: LED Retrofit
Lamp Shape: T4
Bulb Included: Bulb Not Included
Total Output Wattage (W): 12
Max. Wattage Per Lamp (W): 3
Lamp Base: G9
Input Voltage (V): 120


LED

OPTICAL

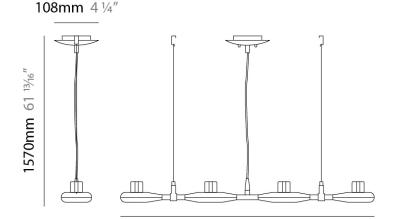
RATINGS AND CERTIFICATIONS

Certified By: CSA Certified to UL and CSA Standards

IP rating: IP20







866mm 34 1/8"





SPACE RECESSED

D96001

GENERAL

Series: Space Brand: Milan Division: Design Mounting Type: Recessed Mounting Location: Ceiling

Subcategory: Downlight **PHYSICAL** Shape: Rectangle Length (mm): 445 Length (in): 17 $\frac{1}{2}$ Width (mm): 150 Width (in): 6 Height (mm): 89 Height (in): $3\frac{1}{2}$ Light Distribution: Direct Weight (kg): 3.2 Weight (lbs): 7 Diffuser: Glass - Sold Separately Fixture Finish: Metallic Gray Fixture Material: Metal


ELECTRICAL Number of Lamps: 2 Lamp Type: LED Retrofit Lamp Shape: MR16 Bulb Included: Bulb Not Included Total Output Wattage (W): 10 Max. Wattage Per Lamp (W): 5 Lamp Base: GU10

LED

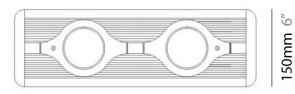
OPTICAL

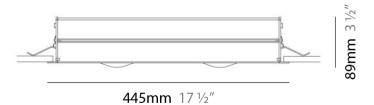
RATINGS AND CERTIFICATIONS

Certified By: CSA Certified to UL and CSA Standards













SPACE RECESSED

GENERAL

D96006

Series: Space Brand: Milan Division: Design Mounting Type: Recessed Mounting Location: Ceiling

Subcategory: Downlight **PHYSICAL** Shape: Square Length (mm): 387 Length (in): 15 $\frac{1}{4}$ Width (mm): 387 Width (in): 15 1/4 Height (mm): 89 Height (in): $3\frac{1}{2}$ Light Distribution: Direct Weight (kg): 3.2 Weight (lbs): 7 Diffuser: Glass - Sold Separately Fixture Finish: Metallic Gray Fixture Material: Metal **ELECTRICAL** Number of Lamps: 4

Lamp Type: LED Retrofit Lamp Shape: MR16 Bulb Included: Bulb Not Included Total Output Wattage (W): 20 Max. Wattage Per Lamp (W): 5 Lamp Base: GU10 Housing: Non - IC rated remodel housing is for use in non - insulated

OPTICAL

areas or where insulation is at least 3


Input Voltage (V): 120


LED

RATINGS AND CERTIFICATIONS

Certified By: CSA Certified to UL and CSA Standards

IP rating: IP20

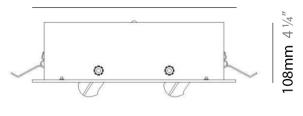






387mm 15 1/4"

387mm 15 1/4"







SPACE RECESSED

D96008

GENERAL

Series: Space Brand: Milan Division: Design Mounting Type: Recessed Mounting Location: Ceiling Subcategory: Downlight

PHYSICAL Shape: Rectangle Length (mm): '1208 Length (in): 47 % 16 Width (mm): '150 Width (in): 5 1/8 Height (mm): '92 Height (in): $3\frac{5}{8}$ Light Distribution: Direct Weight (kg): 2.7 Weight (lbs): 6 Diffuser: Glass - Sold Separately Fixture Material: Metal

ELECTRICAL Number of Lamps: 2 Lamp Type: LED Retrofit / CFL Bulb Included: Bulb Not Included Total Output Wattage (W): 46 / 78 Max. Wattage Per Lamp (W): 23 / 39 Lamp Base: G5 Input Voltage (V): 120

LED

OPTICAL

RATINGS AND CERTIFICATIONS

Certified By: CSA Certified to UL and CSA Standards IP rating: IP44

PROJECT	
ТҮРЕ	
NOTES	
QUANTITY	
DATE	





LEGEND

T	Total No.				anasial LED (upon request) DCD DCDW tunable
<u></u>	floor-mounted	¥	pivotable	⊛	special LED (upon request) RGB, RGBW, tunable, gold+, meat+, art+, fashion+
7	wall and ceiling: recessed and surface mounted	J	rotating	0	warm dim / natural dimming LED
$\overline{\uparrow}$	ceiling-mounted and wall-mounted	Œ	illuminate tilted	0	rechargeable battery powered
\rightarrow	wall-mounted	I	color of suspension cable	<u></u>	fixture with natural vivid LED (upon request)
Y	omni-directional light distribution	 →	length of suspension cable	CRI	color rendering index
$\dot{\Delta}$	direct light distribution		reflector degree selection	°K)	color temperature
X	direct/indirect light distribution	s s	super spot	(LM)	lumen (luminous flux)
Y	indirect light distribution	*	lens	₩	efficacy (lumens per watt)
	asymmetric light distribution	\otimes	lens pack	UGR	Unified Glare Rating (UGR) range from 5-40
	aura light distribution	0	shine ring	*	marine grade (AISI 316 stainless steel)
R	round wall or ceiling cut-out	\odot	integrated shine ring with diffuser	30	walk on
\Box	square wall or ceiling cut-out		free individual colors 01-29	9	drive on
4	the supplied jig specifies the cutout dimensions	Ċ	individual colors: 00 (free of charge), 01-25 (extra charge)	DSC	Dark Sky Compliance
□+, +	minimum distance (meters) lamp - object	♦	luminaire part to be colored (F1)	Ġ	Americans with Disabilities Act (less than 4" off the wall located between 27"-84" from floor)
$\hat{\pm}$	recessed depth		luminaire part to be colored (F2)		lamp protected against explosion
1	ceiling thickness in mm	•	luminaire part to be colored (F3)		blown glass using traditional methods by master glass blower
1	ceiling thickness selection		luminaire part to be colored (F4)		acoustic material
	dimmable DP (phase), DV (0-10V), DD (dali), DS (step-dim)	•	luminaire part to be colored (F5)		protection class I, protection insulation
	included or excluded LED driver/transformer/ control gear	•	color of 3-circuit adaptor		protection class II, protection insulation
প	separately switchable	\odot	indirect diffuser	. (1)	ETL Certified to UL and CSA Standards
9	sensor	0	direct diffuser	.(H).s	UL Certified to UL and CSA Standards
	remote control	0	ball-proof (upon request)	(II)	CSA Certified to UL and CSA Standards
9	available upon request	0	accessory	Z	Certified for North American Standards

IP RATING

IP20	protected against ingress of solid bodies greater than 12.5mm (finger)
IP33	protected against ingress of solid bodies greater than 2.5mm protected against sprays of water up to 60 degrees from the vertical (rain)
IP40	protected against ingress of solid bodies greater than 1mm (wire) no protection against the ingress of moisture
IP43	protected against ingress of solid bodies greater than 1mm (wire) protected against sprays of water up to 60 degrees from the vertical (rain)
IP44	protected against ingress of solid bodies greater than 1mm (wire) protected against water splashed from all directions
IP54	protected against limited ingress of dust (wet rooms/covered outdoor areas) protected against water splashed from all directions
IP65	protected against ingress of dust protected against jets of water
IP66	protected against ingress of dust protected against powerful jets of water or heavy seas
IP67	protected against ingress of dust protected against immersion of water between 15cm - 1m for 30 minutes
IP68	protected against ingress of dust protected against immersion of water under pressure for long periods

IK RATING

IK01	protected against 0.14 joules impact (equivalent to 0.25kg mass dropped from 56mm above the surface)
IK02	protected against 0.2 joules impact (equivalent to 0.25kg mass dropped from 80mm above the surface)
IK03	protected against 0.35 joules impact (equivalent to 0.25kg mass dropped from 140mm above the surface)
1K04	protected against 0.5 joules impact (equivalent to 0.25kg mass dropped from 200mm above the surface)
IK05	protected against 0.7 joules impact (equivalent to 0.25kg mass dropped from 280mm above the surface)
IK06	protected against 1 joules impact (equivalent to 0.25kg mass dropped from 400mm above the surface)
IK07	protected against 2 joules impact (equivalent to 0.5kg mass dropped from 400mm above the surface) $$
IKOB	protected against 5 joules impact (equivalent to 1.7kg mass dropped from 300mm above the surface) $$
IK09	protected against 10 joules impact (equivalent to 5.0kg mass dropped from 200mm above the surface)
IK10	protected against 20 joules impact (equivalent to $5.0 kg$ mass dropped from $400 mm$ above the surface)